

### Extra features


- Safer open and closed position control by way of electronic limit switches and advanced load sensing
- Auto close function
- Safety beams input
- Soft start and stop
- Onboard receiver for remote controlled door operation



# **Extra compact**

Here's proof that dynamite really does come in small packages. At 355mm x 210mm x 115mm, the **DC** Blue Digital has one of the smallest profiles currently available.


control system for prescise stop/start positioning







## Stronger



The **DC Blue Digital** Garage Door operator automates the domestic trackless tip-up type door and the domestic sectional overhead type door.

### **Versatile**



Wall bracket for mounting of transmitter\*\*





**Compatible** 

- The **DC Blue Digital** is fully compatible with all ET Blue\*\*\* transmitters.
- Removal of transmitters using the master transmitter



ET BLUE


- Four button remote
- 1, 2 4 and 6 button options




Technical specifications subject to change

- The ET-Blue Keelog® rolling-code series complies with current S.A.I.A and by-law 25 requirements

# The all new DC Blue Digital. Now



GARAGE DOOR OPERATO



of your world